

Log-in ▶

Home > Battery > Gold Mount

PB-S146A | 146Wh Multi-sockets Square Digital Battery



- > Square shape design for Cine-cameras > 146Wh, 10.1Ah larger capacity
- > At least 200W, 16A constant high load > 2× D-tap output sockets (120W/10A in total)
- > 1× USB 5V/2A power output sockets
- > OLED display accurate remaining run time

Multiple circuit protections









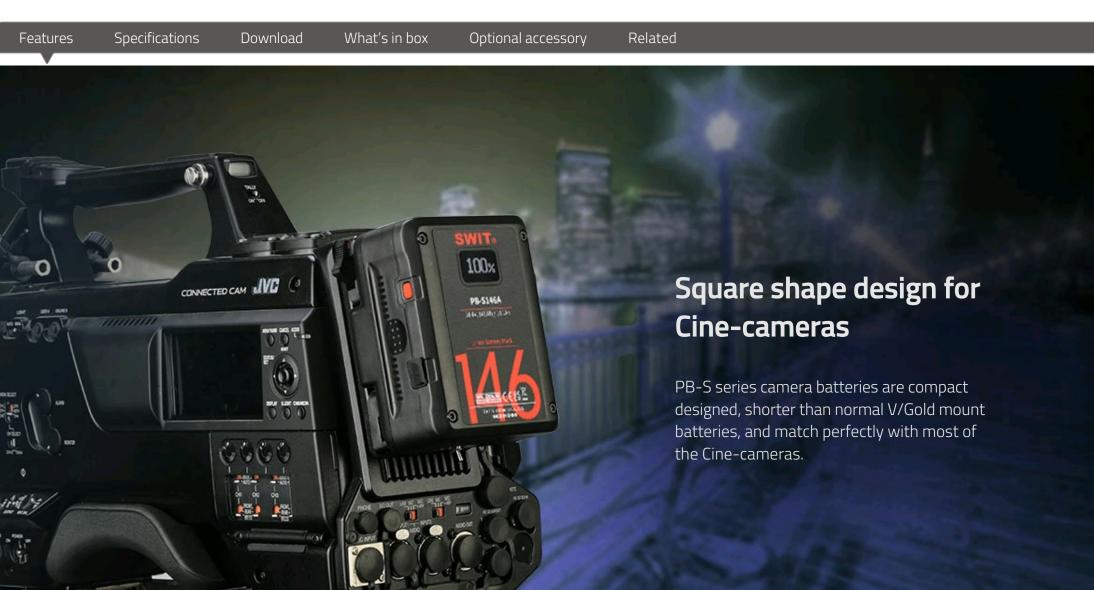






MSRP

Ex TAX / Shipping



Consists of 12pcs of high class 18650 battery cells, nominal voltage is 14.4V and reaches 146Wh / 10.1Ah

Max Load

146Wh /10.1Ah Capacity

high capacity. Can run approx 5 hours for normal 30W cameras.



250W 200W 150W 100W 50W **Battery Capacity**

PB-S146A provides at least 200W/16A high load even at 1% capacity, to drive high power Cine cam- eras and

High Load for Cine Cameras

on-camera devices together. The high load cells will also ensure battery life comparing to normal load batteries if

At least 200W / 16A load

long time full load output. Over current protection: 18A

2× D-tap, 1× USB

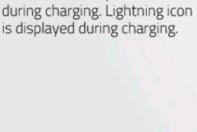
PB-S146A provides 2x D-tap output sockets with 10A/120W load, and 1x USB 5V/2A socket, to power other on-camera devices together.





Display power percentage Display remaining running If the working time is less than ten when the battery is free or time when the battery is hours, it will display 0~9:59; If the

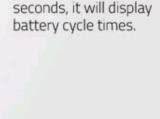
The build-in OLED can displays remaining power percentage, remaining working time, and battery cycle times.



powering on camera or any devices. Press power check button can switch to power percentage display.

hours, it will display remaining working hours.

working time is more than 10



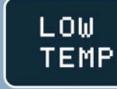
Long press power

check button for 5

Battery Protection Display



OVER



Low temperature protection, please remove the battery and

recover.

place at room temperature to

LOAD 1. Over charging protection

2. Over load protection

3. Short circuit protection

Please remove the battery, check pin

OVER

status, and the battery will recover automatically after 30 seconds.



E01/E02/E03: Not recoverable error, please contact manufacturers to repair, do not disassemble the battery by yourselves.

SWIT Electronics Europe GmbH Heerdterbuschstrasse 10 / HALLE 9,

41460 Neuss, NRW Germany

WEEE-Reg.-Nr. DE 37399843

Email: info@swit-europe.com

VAT: DE308323924

Email Newsletter

submit Privacy Policy

Please enter Email address below and subscribe our newsletters.













OLED info

V-mount

Gold mount

D-tap x2

USB x1

PB-S146A/S 146Wh

- Square shape design for Cine-cameras
- 146Wh, 10.1Ah Capacity
- Constant 200W, 16A high load
- ◆ 2× D-tap output sockets
- ◆ 1× USB 5V/2A power output sockets
- OLED display accurate remaining run time
- Display power info in both SONY & RED

PB-S146A: Gold mount PB-S146S: V-mount

Model		PB-S146S	PB-S146A
Battery plate		V-mount	Gold mount
Nominal voltage		14.4V	14.4V
Capacity		146Wh,10.1Ah	146Wh,10.1Ah
Max output	Electrodes	200W,16A	200W,16A
	D-TAP	120W,10A	120W,10A
	USB	10W,5V/2A	10W,5V/2A
	In total	200W	200W
Dimension		121×95×59mm	121×95×62mm
Net weight		0.878kg	0.873kg
Max charging current		5A	5A
Max cm	arging current		• • • • • • • • • • • • • • • • • • • •

Power info display – Remaining power percentage, remaining working time, low power warning, and battery cycle times.



Display power percentage when the battery is free or during charging. Lightning icon is displayed during charging.



Display remaining running time when the battery is powering on camera or any devices. Press power check button can switch to power percentage display.



If the working time is less than ten hours, it will display 0~9:59; If the working time is more than 10 hours, it will display remaining working hours.



Long press power check button for 5 seconds, it will display battery cycle times.













